

City of Corona Parks and Recreation Master Plan

Parks and Recreation Commission Meeting May 9, 2023





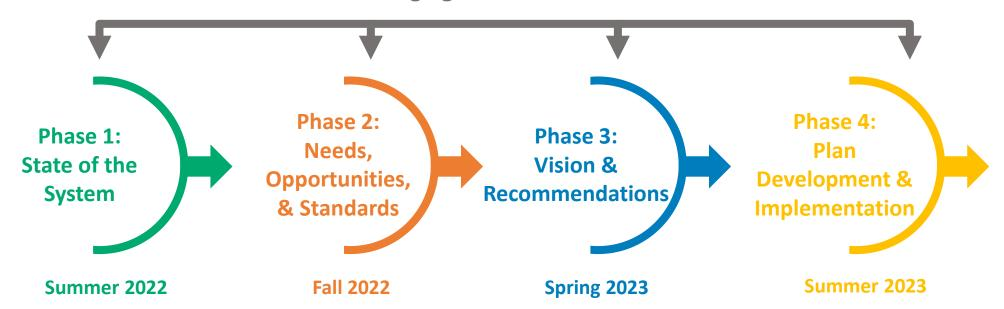
The Ask:

Master Plan Process Update Needs Assessment Overview Master Plan Vision Framework Next Steps Discussion

Community-Driven Process



Public Engagement and Outreach



Needs Assessment Purpose

To guide the development of the Parks and Recreation Master Plan, including the vision, goals, and recommendations.



Needs Survey

- English & Spanish
- Online
- QR codes at parks
- Social Media
- City channel
- Local advocates/leaders
- Hard copy at City events



1,347 Respondents







City of Corona Parks and Recreation Master Pla FEEDBACK & NEEDS SURVEY

PARK-SPECIFIC



PLAN MAESTRO DE PARQUES Y RECREACIÓN D LA CIUDAD DE CORONA

Encuesta de necesidades de recreación

ESPECÍFICO A UN PAROUE

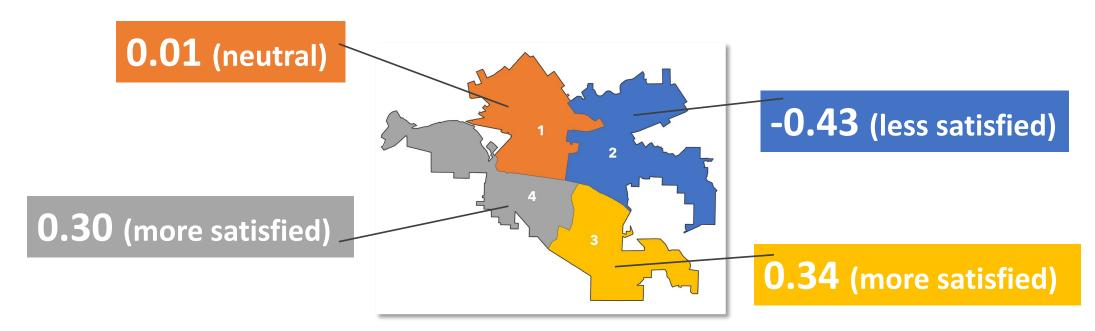
- 2. ¿Con qué frecuencia visita este parau
- O Algunas veces al mes O Cada dos o tres mese

- no, búsquedas del tesoro, etc.)

Satisfaction with Parks

60% are satisfied or very satisfied with Corona's parks

Park Satisfaction Levels by Quadrant (Scale -1 to 1)



What Improvements are Needed?

(Top 3 Needs by Quadrant)

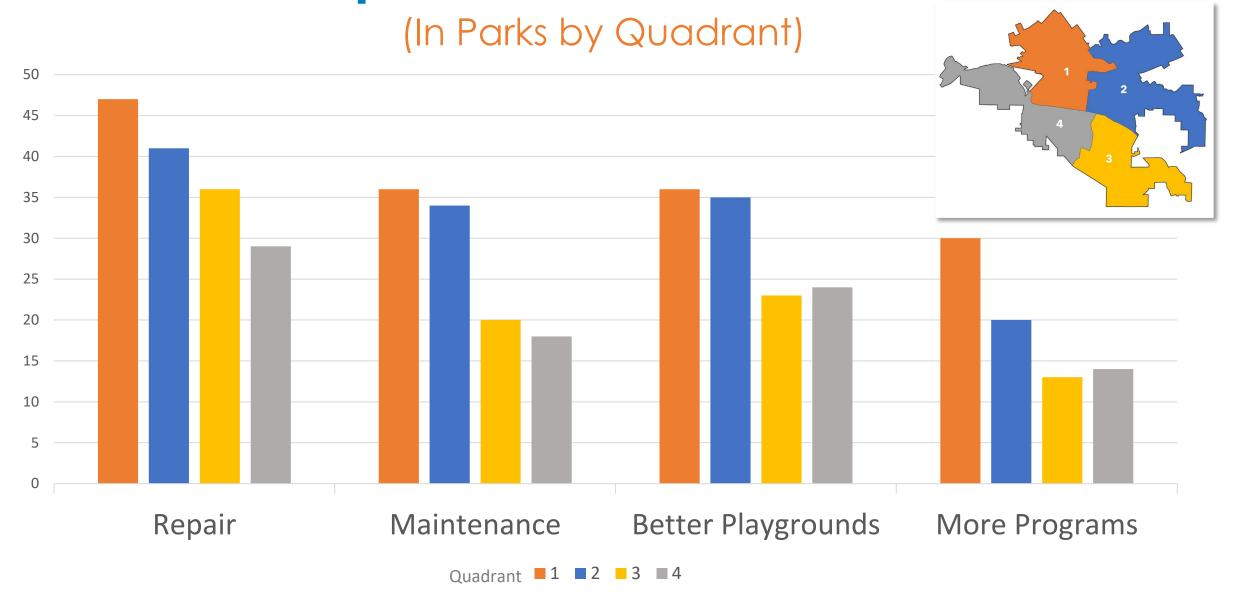
- 1. Newer amenities or facilities in better condition
- 2. Greater variety of things to do
- Better play structures for kids

- 1. Newer amenities or facilities in better condition
 - More frequent cleaning, mowing, etc.
- 3. Better play structures for kids

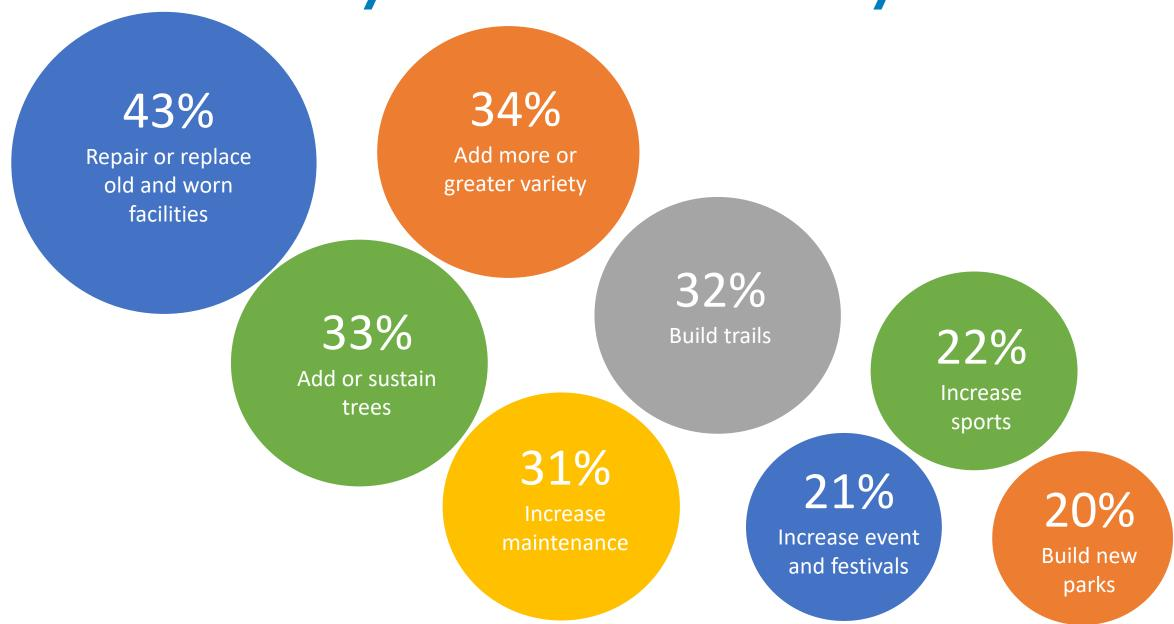
- 1. Newer amenities or facilities in better condition
- 2. Greater variety of things to do
- 3. More facilities to support fitness

- Greater variety of things to do
- 2. More facilities to support fitness
- 3. Newer amenities or facilities in better condition

What Improvements are Needed?



If the City Had More Money . . .



What is Park Access?



59% 55%
Corona U.S.

61% 51% 50% Chino Riverside Ontario



Residents that live within a 10-minute walk of a park.

Fair quantity, proximity & connections to PARKS, GREENSPACE & RECREATION

Safe, inclusive, culturally relevant & welcoming

PROGRAMS

Improved health & social wellbeing

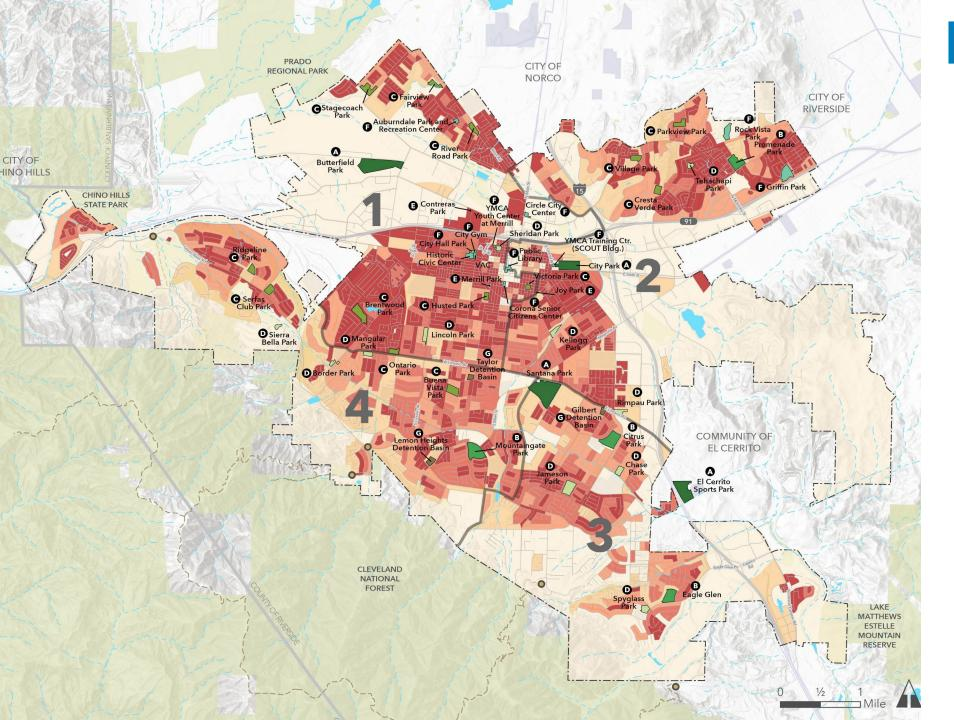


PRADO REGIONAL PARK CITY OF NORCO CITY OF **G**Stagecoach Park RIVERSIDE Auburndale Park and Recreation Center **G** River Road Park CITY OF CHINO HILLS STATE PARK 0 COMMUNITY OF EL CERRITO CLEVELAND NATIONAL FOREST MATTHEWS ESTELLE MOUNTAIN RESERVE

Parks Access Analysis

City of Corona Parks

- Citywide Park
- Community Park
- Neighborhood Park Multi-Use
- Neighborhood Park Basic
- Pocket Park
- Special Use Site
- Undeveloped Parkland
- Potential Parkland Acquisition
- 10-minute Walk to City Parks
- Residential Areas



Population Density

Population Density (Persons per Square Mile)

0 - 2,000

2,001 - 4,000

4,001 - 6,000

6,001 - 8,000

8,001 and Greater

The City of Corona has an overall population density of 3,926 persons per square mile.

City of Corona Parks

Citywide Park

Community Park

Neighborhood Park - Multi-Use

Neighborhood Park - Basic

Pocket Park

Special Use Site

Undeveloped Parkland

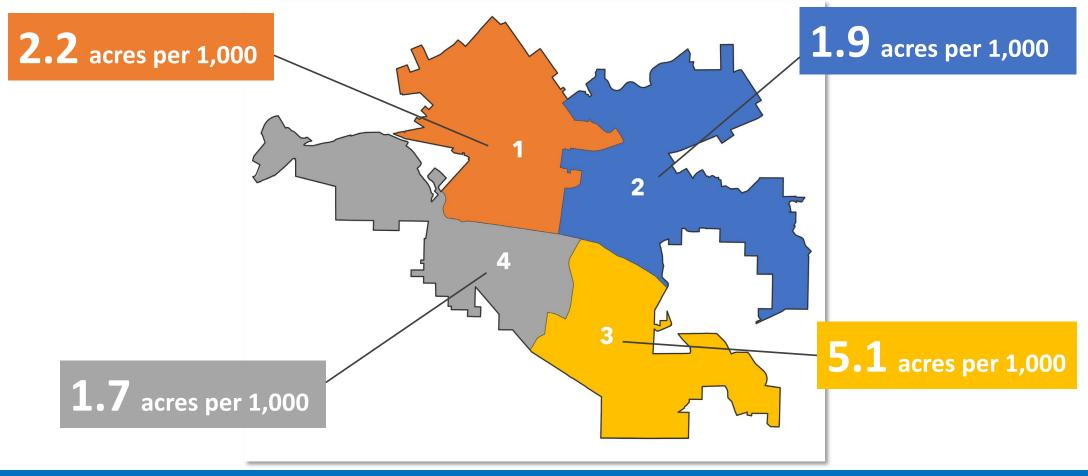
Healthy Places Index

HEALTHY PLACES INDEX INDICATORS	ECONOMIC	Income exceeding 200% of federal poverty level
		Employed (ages 25-64)
		Per capita income
	EDUCATION	Bachelor's education or higher (ages 25+)
		Enrolled in school (ages 15-17)
		Enrolled in pre-school (ages 3-4)
	SOCIAL	Registered voters
		Respondents to the 2020 census
	TRANSPORTATION	Access to an automobile
		Commuting by walking, cycling, or transit (ages 16+)
	HEALTHCARE ACCESS	Insured adults (ages 18-64)
		Living within ½ -mile of a park, beach, or open space greater than 1 acre
		Census tract with tree canopy
		Employment density (retail, entertainment, supermarkets, and educational uses)

- The CA Health Places Index (HPI 3.0) 2022
 Update
 - Summarizes the health of community conditions (per census tracts)
 - 23 indicators of social determinants of health

	Owner-occupied housing units	
	Households with complete kitchen facilities and plumbing	
HOUSING	Severe cost burden (owner households)	
	Severe rent burden (renter households)	
	Households with less or equal to 1 occupant per room	
	PM emissions	
CLEAN	Drinking water contaminants	
ENVIRONMENT	Ozone concentration	
	PM2.5 concentration	

What's Our Level of Service?



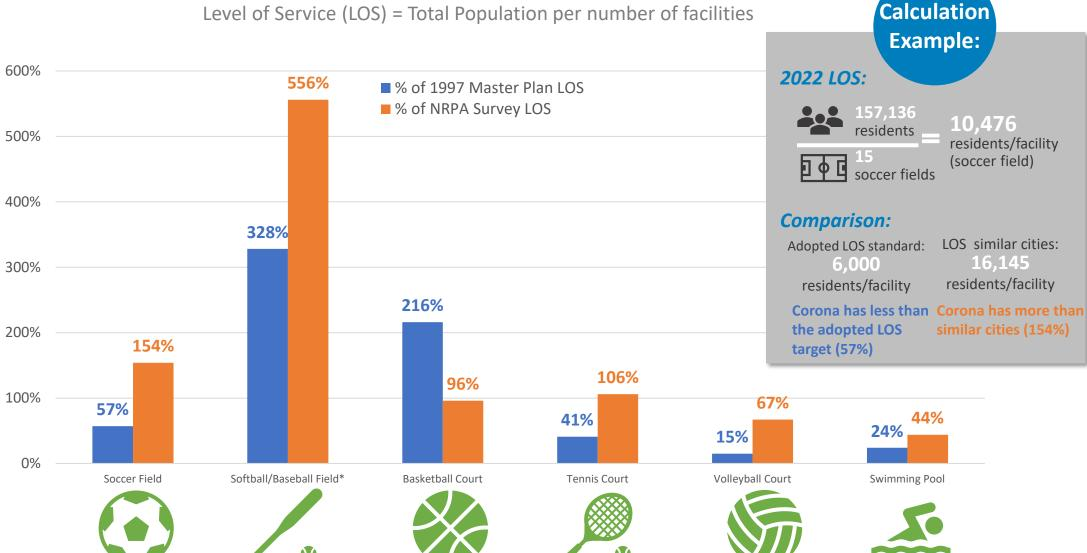
City Standard: 3 acres/1,000

City Total: 2.5 acres/1,000

City Total + Recently Acquired Land: 305 acres/1,000

Recreation Facilities LOS

Level of Service (LOS) = Total Population per number of facilities



Key Themes



What is the Corona Standard?

Access

To high-quality parks, green spaces, and recreation opportunities

Equity

To elevate areas that have received less investment or have higher health vulnerability

Sustainability

To provide flexibility for change and ensure ongoing stewardship of the system

Values + Outcomes

Foster Community Collaboration

Meaningful community participation and collaboration, through engagement, volunteering, and partnerships.

Promote Recreation for All

Full and equitable access to high-quality parks and recreation resources regardless of location or quadrant.

Enhance Maintenance and Stewardship

Sustainable operations, maintenance, and management.

Support Health and Wellness

A parks and recreation system that fosters community health and wellness and active lifestyles.

Create Resilient Parks

Parks that incorporate green infrastructure, nature, flexible spaces, and a healthy tree canopy.

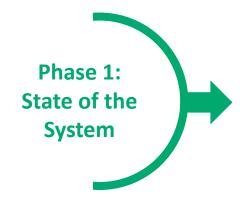
Reflect Culture, History, Heritage

Parks and recreation facilities that create a sense of identity that is reflective of the City's culture, history, heritage, and natural environment.

Ensure Financial Sustainability

Wise allocation of funds to support the common good, economic vitality, and park investment.

Next Steps



Summer 2022

✓ Project Kickoff Videoconference
 ✓ Background Review
 ✓ Key Leaders Interviews
 ✓ Park Tour and Site Visits
 ✓ GIS Base Map and Inventory
 ✓ Cost Recovery Education & Training
 ✓ Public Engagement Plan
 ✓ Project Branding and Identity
 ✓ State of the System Summary
 ✓ Commission Meeting #1
 ✓ City Council Check In #1



Fall 2022

Cost Recovery Service Category Development
Bilingual Park and Recreation Questionnaire
Pop-Up or Virtual Outreach Activity
Cost Recovery Beneficiary of Service Meetings
Cost of Service Analysis
Park Access, Gaps, and Opportunities Analysis
Recreation Facilities, Programs, and LOS Analysis
Cost Recovery Strategy Alternatives
Needs Assessment Summary
Commission Meeting #2
City Council Check In #2



Spring 2023

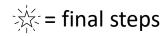
- Vision Framework
 Commission Meeting #3
- City Council Check In #3
- Cost Recovery Goal Setting
- Corona Standards, Guidelines, and Metrics
- Cost Recovery Metrics
- Recommendations & Master Plan Toolbox
 - Recommended Fees and Charges
- CIP/Capital and Operations Cost Model
- ROI & Economic Model
- **Cost Policy Alternatives**



Summer 2023

Funding and Implementation Plan
Staff Education & Training
The Corona Report Card
Administrative Draft Master Plan
Public Review Draft Master Plan
Commission Meeting #4
City Council Meeting #4
Final Master Plan

= in progress





Discussion

- The Corona Standard and Values + Outcomes:
 - Did we get it right? Did we miss anything?
- Questions?



City of Corona Parks and Recreation Master Plan

Parks and Recreation Commission Meeting May 9, 2023

