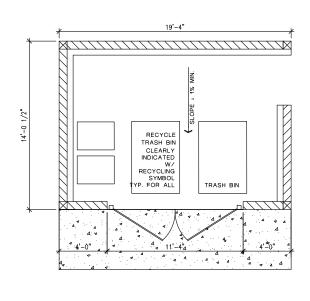


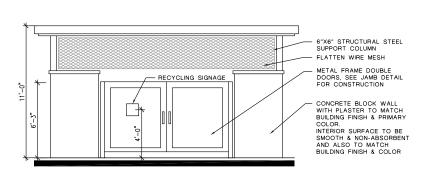
WEST ELEVATION

6"X8" STRUCTURAL STEEL
SUPPORT COLUMN
FLATTEN WIRE MESH
CONCRETE BLOCK WALL
WITH PLASTER TO MATCH
BUILDING FINSH & PRIMARY
COLOR.
INTERIOR SURFACE TO BE
SMOOTH & NON-ABSORBENT
AND ALSO TO MATCH
BUILDING FINISH & COLOR

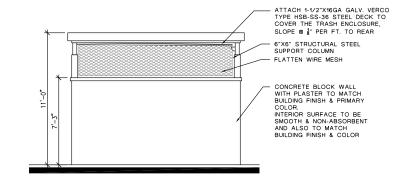
NORTH ELEVATION

**ROOF PLAN** 





**EAST ELEVATION** 



SOUTH ELEVATION





## STARBUCKS DOMINGUEZ RANCH ROAD AND GREEN RIVER ROAD CORONA, CALIFORNIA



Scale: 1/8"" = 1'-0" May 4, 2022

P:\21\21350 - Corona, SEC Green River Rd & Dominguez Ranch Rd\Design\Elevations\x21350 Trash Enclosure.dwg

plans, ideas, arrangements and designs indicated or represented by this drawing are owned by, and are the perty of BCKEL GROUP, and were created and developed solely for use on, and in connection with this specificate, and shall not be used, in whole or in part, for any purpose for which they were not originally intended without